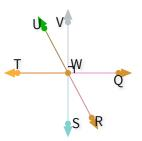
Select all angles that are supplementary to $\angle RWT$.



∠SWT

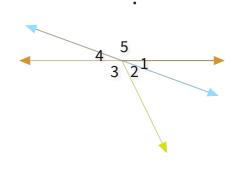
/TWV

∠QWR

∠VWQ

Show your work

Select all angles that are supplementary to $\angle 1$



 \bigcirc

_4

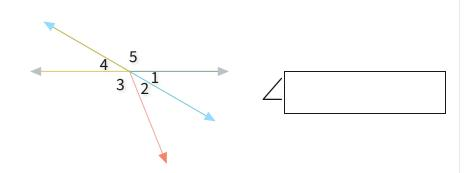
∠5

∠3

Show your work

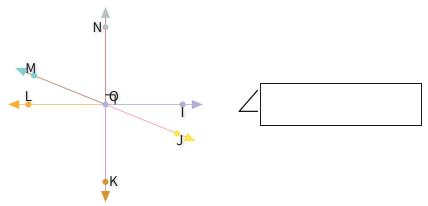
#2

Which angle is supplementary to ∠5?

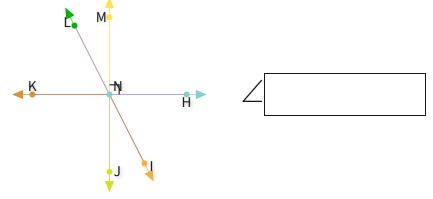




∠3

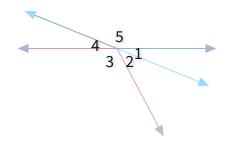


▶ | Identify Angles by Type Name: Select all angles that are supplementary to $\angle \mathsf{FKH}.$ **∠HKI** ∠FKH Show your work **∠EKF** ∠IKJ Which angle is supplementary to ∠HNI?



Show your work

Select all angles that are adjacent to \angle 4.




#12

_1

∠3



4



∠2

Question	Answer
#1	choice 2
#2	choice 2
#3	4 or 1
#4	QWR or TWU
#5	AGB or DGE
#6	choice 1, choice 2
#7	KPL or NPO
#8	QSM
#9	MON
#10	choice 3, choice 1
#11	INK or LNH
#12	choice 3, choice 2